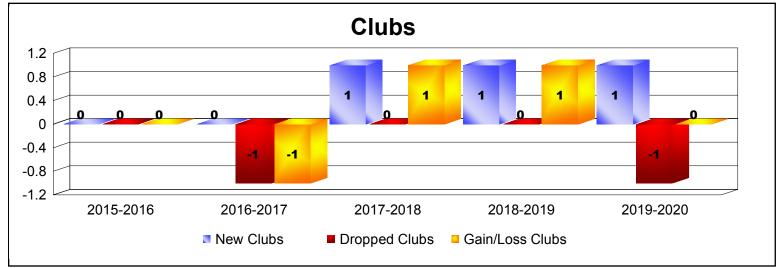
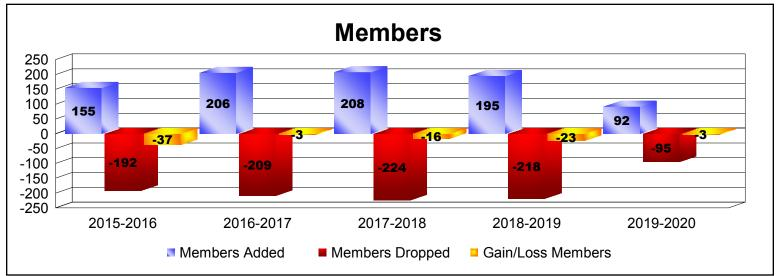
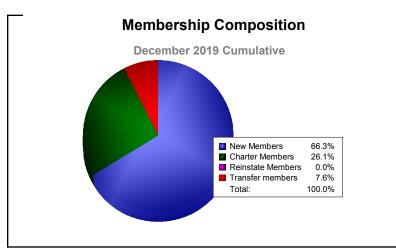
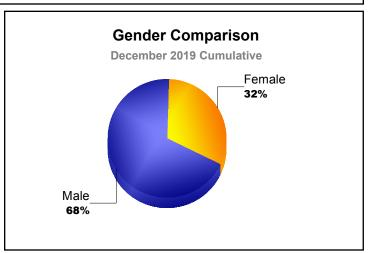
District 41 As of December 2019 Cumulative

Year	New Clubs	Dropped Clubs	Gain/ Loss Clubs	New Members	Charter Members	Reinstate Members	Transfer Members	Total Member Added	Total Members Dropped	Gain/ Loss Members
2015-2016	0	0	0	136	4	11	4	155	-192	-37
2016-2017	0	-1	-1	190	0	9	7	206	-209	-3
2017-2018	1	0	1	176	21	4	7	208	-224	-16
2018-2019	1	0	1	154	23	11	7	195	-218	-23
2019-2020	1	-1	0	61	24	0	7	92	-95	-3
Average	1	0	0	143	14	7	6	171	-188	-16









MBR0065 Page 1 of 1 1/6/2020 4:33:49AM